









make your home in Muskoka

The Cedars at Brydon Bay is a new community of over 100 single family homes just off the shores of Lake Muskoka, moments north of the town of Gravenhurst. These charming homes are built by LIV Communities in partnership with Bosseini Living, two pedigreed developers with decades of experience across the Greater Toronto Area.

Located at Evans Ave. E. & Wellington St., The Cedars offers the modern comforts of a well-built home amidst the rocky waterways and lush woodlands of Muskoka. With the quaint attractions and bustling festivals of the nearby town, and the escape of the surrounding landscape, this is your chance to discover the beauty of this part of the country year-round.







Buy, Wine, & Dine

The Cedars at Brydon Bay is minutes outside of Gravenhurst's main shopping and dining area.

Head over to Muskoka Wharf, the home of the Gravenhurst Farmer's Market with plenty of shops, eateries, and purveyors of personal services. Then check out the boutique art, antique, furniture, and home shops of the historic downtown before you stop in at one of the restaurants or breweries for a bite.

If one-stop shopping is your game, head to the south end of town where you can find stores like the LCBO, Home Depot, Canadian Tire, Sobeys, Giant Tiger and more.



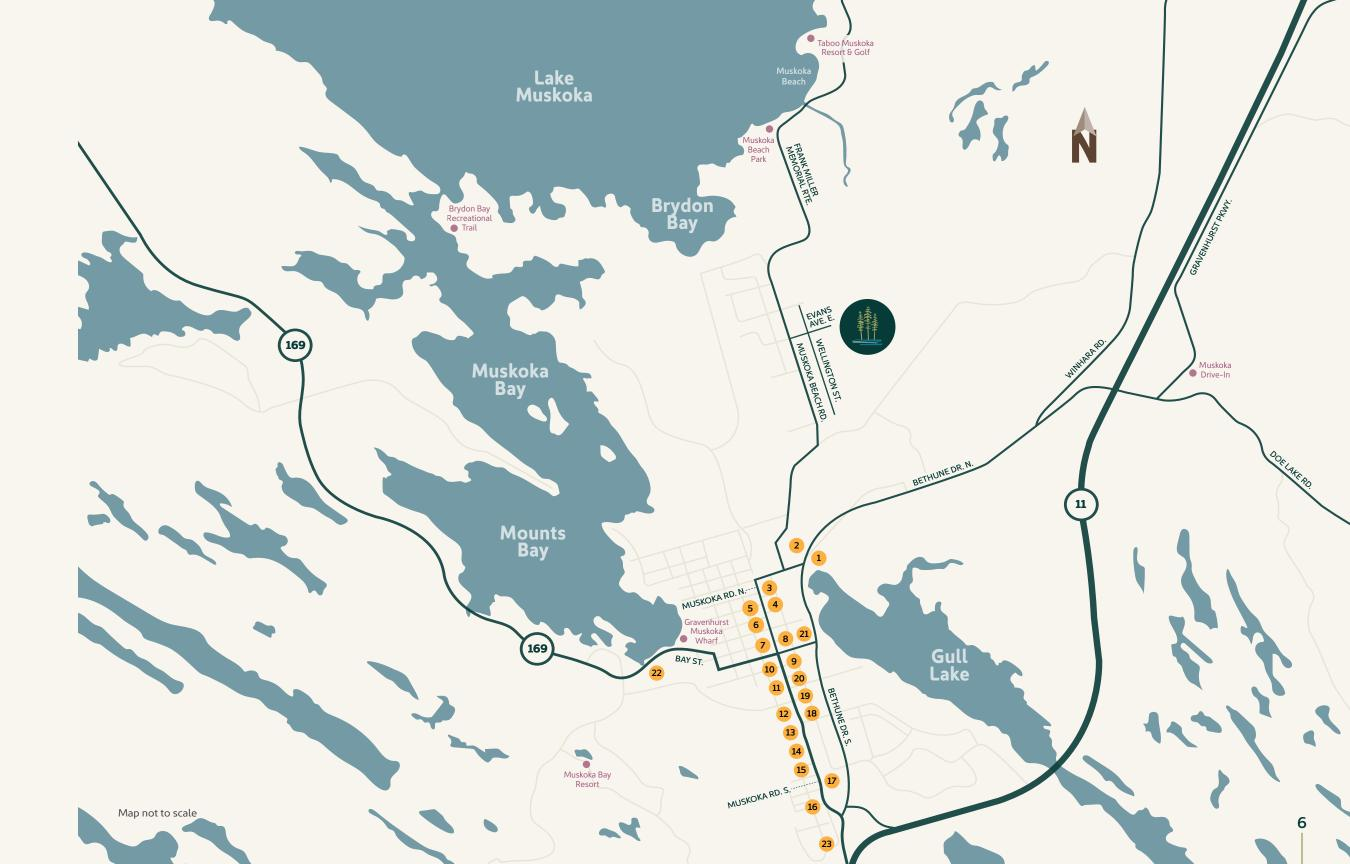


Local amenities

- 1 Frosty Pint Pub
- 2 Pizza Station
- 3 The Oar Restaurant
- 4 China House
- 5 Sawdust City Brewing Co.
- 6 Home Hardware
- 7 The Brick
- 8 Albion Tavern
- 9 The Bakery
- 10 Old Mill Restaurant
- 11 Well Fed
- 12 Bethune's Bistro

- 13 Shopper's Drug Mart
- 14 Harvey's
- 15 Tim Horton's
- 16 LCBO
- 17 McDonald's
- 18 Pizza One Muskoka
- 19 Shelby's Chipwagon
- 20 Tastebuds
- 21 Terry's Your Independent Grocer
- 22 Gravenhurst Farmer's Market
- 23 Canadian Tire





Summer escapes Heat up your



up your summer itinerary...

Muskoka in the summer is one of the hottest spots in Ontario's cottage country. Hosting festivals with incredible music and food, including those that attract boat and car enthusiasts from all over.

Taboo and Muskoka Bay Resort offer nearby accommodations, while Gravenhurst Muskoka KOA offers some of the best camping in Ontario. Nearby world-class golf courses, parks and conservation areas offer plenty of day-time escapes if you prefer to spend the sunnier days on solid ground rather than a dock or a boat.

In the evening, enjoy the spectacular sunsets from any of the in-town beaches or patios before you head to Torrance Barrens Dark-Sky Preserve to experience the stars of a majestic night sky one can never experience in the more densely-populated and lit cities to the south.





8 |



A winter you can't wait for...



As the lakes begin to freeze over and snow starts to fall, there is still plenty to do in and around Muskoka. Snowmobile over hundreds of kilometres of trails and vast frozen stretches of lake. Hike, cross-country ski, or snowshoe across beautiful, groomed paths in and around the area's resorts. Enjoy the events of Gravenhurst's lively winter carnival with neighbours and family.

Then, when you're ready to warm up, head to one of the cafés in town for a warm drink.









the MUSKOKA ONE Elev. A • 1,649 sq. ft. Elev. B • 1,653 sq. ft.






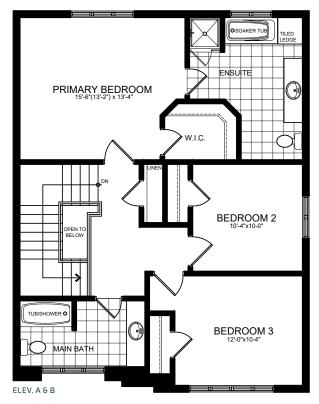
Elev. A • Colour Package 8

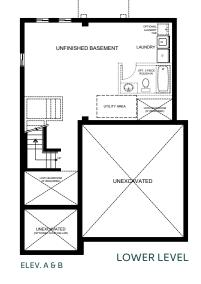


Elev. B • Colour Package 2

the MUSKOKA ONE | Elev. A • 1,649 sq. ft. | Elev. B • 1,653 sq. ft. Includes 13 sq.ft. of open area.







DECK ABOVE (

UPPER LEVEL

Illustrations are artist's concept. All dimensions are approximate. Specifications, terms and conditions are subject to change without notice. Floor plans and room dimensions apply to elevation A of this model type and may vary according to elevation. Plan may be built with mirror image. Location of furnace, hot water tank, support posts and beams are determined by the HVAC designer or architect and may result in drywall boxes on walls and ceilings that are not shown. The size and location of the utility area are approximate. The number of steps at front and rear may vary depending on grading. E. & O. E. • BB36-0001

the MUSKOKA TWO Elev. A • 1,943 sq. ft. Elev. B • 1,946 sq. ft.





Elev. A • Colour Package 6



Elev. B • Colour Package 8



the MUSKOKA TWO | Elev. A • 1,943 sq. ft. | Elev. B • 1,946 sq. ft.

Illustrations are artist's concept. All dimensions are approximate. Specifications, terms and conditions are subject to change without notice. Floor plans and room dimensions apply to elevation A of this model type and may vary according to elevation. Plan may be built with mirror image. Location of furnace, hot water tank, support posts and beams are determined by the HVAC designer or architect and may result in drywall boxes on walls and ceilings that are not shown. The size and location of the utility area are approximate. The number of steps at front and rear may vary depending on grading. E. & O. E. • BB36-0002





the MUSKOKA THREE

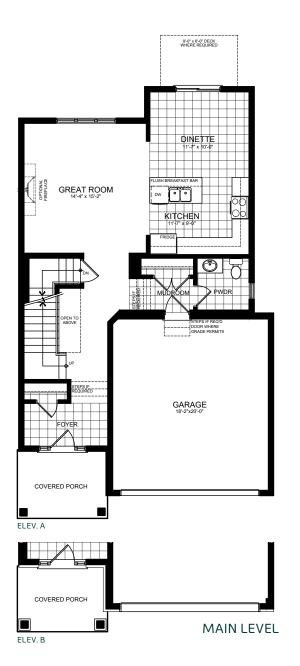
Elev. A • 2,026 sq. ft. Elev. B • 2,030 sq. ft.



Elev. A • Colour Package 1

Elev. B • Colour Package 5

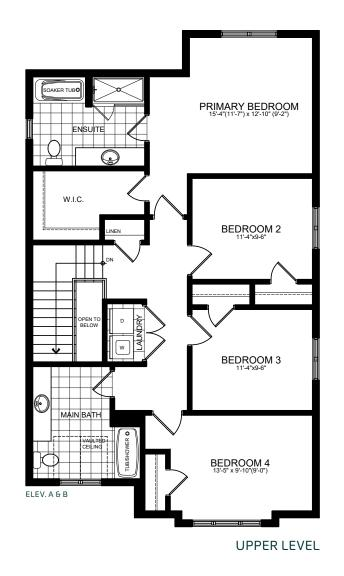


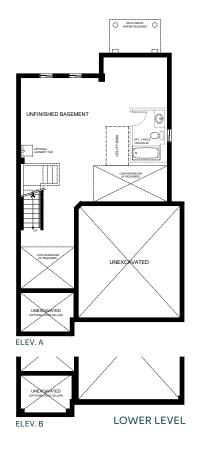






Includes 19 sq.ft. of open area.





Illustrations are artist's concept. All dimensions are approximate. Specifications, terms and conditions are subject to change without notice. Floor plans and room dimensions apply to elevation A of this model type and may vary according to elevation. Plan may be built with mirror image. Location of furnace, hot water tank, support posts and beams are determined by the HVAC designer or architect and may result in drywall boxes on walls and ceilings that are not shown. The size and location of the utility area are approximate. The number of steps at front and rear may vary depending on grading. E. & O. E. • BB36-0003

the MUSKOKA FOUR Elev. A • 2,155 sq. ft. Elev. B • 2,158 sq. ft.



Elev. A • Colour Package 1



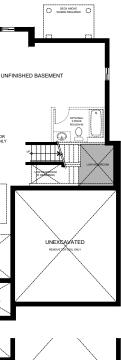




the MUSKOKA FOUR Elev. A • 2,155 sq. ft. | Elev. B • 2,158 sq. ft.



Illustrations are artist's concept. All dimensions are approximate. Specifications, terms and conditions are subject to change without notice. Floor plans and room dimensions apply to elevation A of this model type and may vary according to elevation. Plan may be built with mirror image. Location of furnace, hot water tank, support posts and beams are determined by the HVAC designer or architect and may result in drywall boxes on walls and ceilings that are not shown. The size and location of the utility area are approximate. The number of steps at front and rear may vary depending on grading. E. & O. E. • BB36-0004





the MUSKOKA FIVE Elev. A • 2,215 sq. ft. Elev. B • 2,218 sq. ft.

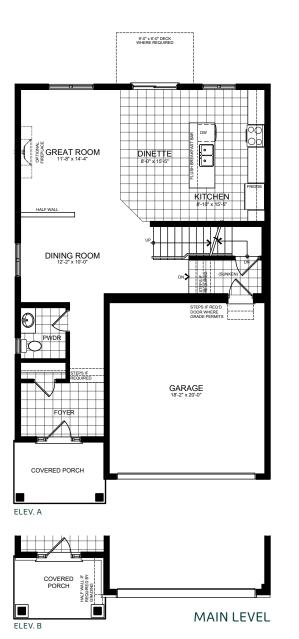


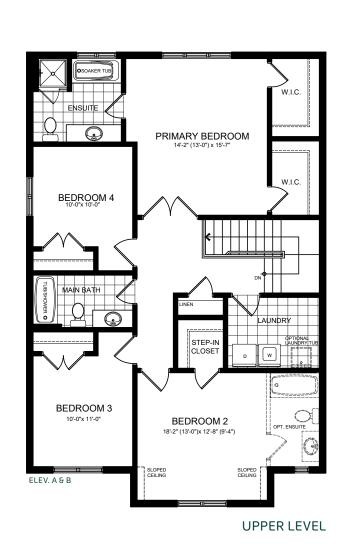


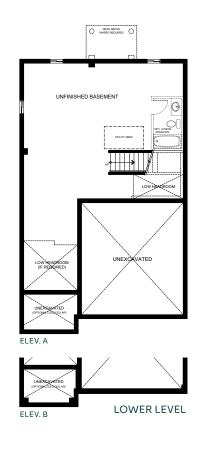
Elev. A • Colour Package 10



Elev. B • Colour Package 3







Illustrations are artist's concept. All dimensions are approximate. Specifications, terms and conditions are subject to change without notice. Floor plans and room dimensions apply to elevation A of this model type and may vary according to elevation. Plan may be built with mirror image. Location of furnace, hot water tank, support posts and beams are determined by the HVAC designer or architect and may result in drywall boxes on walls and ceilings that are not shown. The size and location of the utility area are approximate. The number of steps at front and rear may vary depending on grading. E. & O. E. • BB36-0005

the MUSKOKA FIVE | Elev. A • 2,215 sq. ft. | Elev. B • 2,218 sq. ft.

the MUSKOKA SIX Elev. A • 2,327 sq. ft. Elev. B • 2,331 sq. ft.

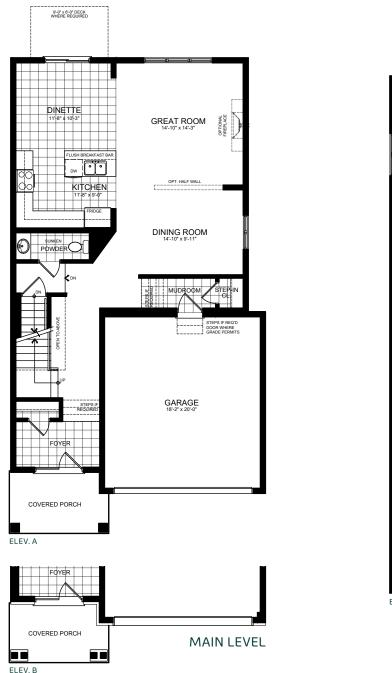




Elev. A • Colour Package 7

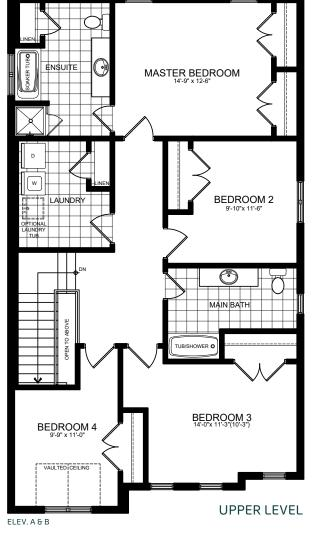


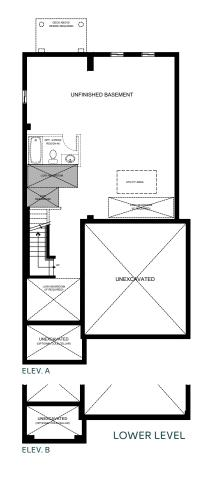
Elev. B • Colour Package 4





Includes 14 sq.ft. of open area.





Illustrations are artist's concept. All dimensions are approximate. Specifications, terms and conditions are subject to change without notice. Floor plans and room dimensions apply to elevation A of this model type and may vary according to elevation. Plan may be built with mirror image. Location of furnace, hot water tank, support posts and beams are determined by the HVAC designer or architect and may result in drywall boxes on walls and ceilings that are not shown. The size and location of the utility area are approximate. The number of steps at front and rear may vary depending on grading. E. & O. E. • BB36-0006

the MUSKOKA SEVEN

Elev. A • 2,469 sq. ft. Elev. B • 2,473 sq. ft.



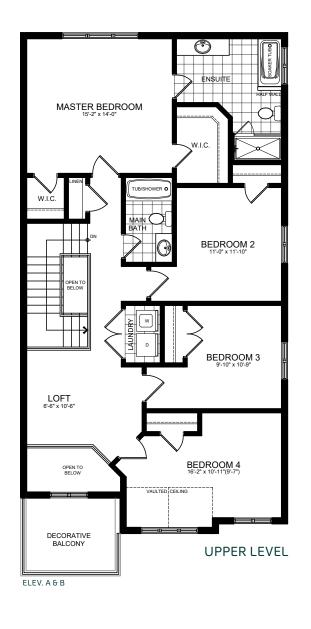
Elev. A • Colour Package 4

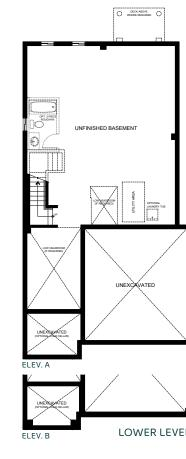




the MUSKOKA SEVEN | Elev. A • 2,469 sq. ft. | Elev. B • 2,473 sq. ft.

Includes 55 sq.ft. of open area.





Illustrations are artist's concept. All dimensions are approximate. Specifications, terms and conditions are subject to change without notice. Floor plans and room dimensions apply to elevation A of this model type and may vary according to elevation. Plan may be built with mirror image. Location of furnace, hot water tank, support posts and beams are determined by the HVAC designer or architect and may result in drywall boxes on walls and ceilings that are not shown. The size and location of the utility area are approximate. The number of steps at front and rear may vary depending on grading. E. & O. E. * BB36-0007







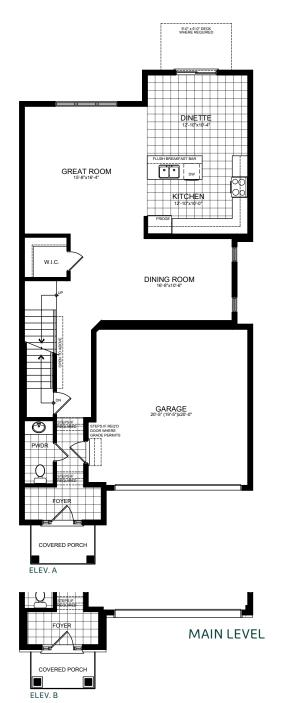
the MUSKOKA EIGHT Elev. A • 2,600 sq. ft. Elev. B • 2,604 sq. ft.



Elev. A • Colour Package 6

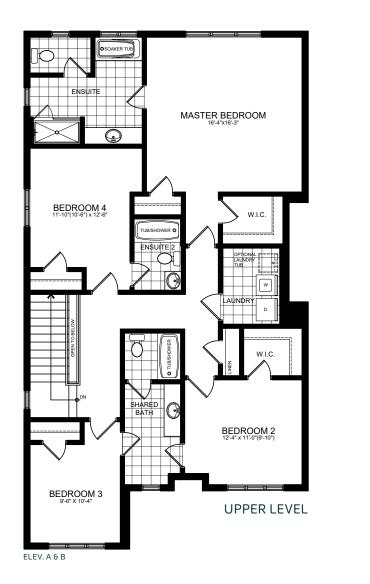
Elev. B • Colour Package 9

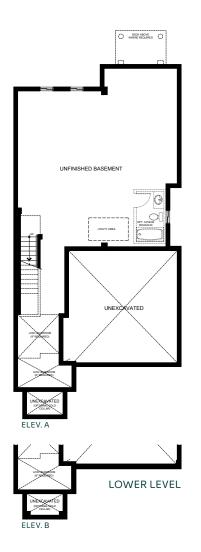






Includes 8 sq.ft. of open area.





Illustrations are artist's concept. All dimensions are approximate. Specifications, terms and conditions are subject to change without notice. Floor plans and room dimensions apply to elevation A of this model type and may vary according to elevation. Plan may be built with mirror image. Location of furnace, hot water tank, support posts and beams are determined by the HVAC designer or architect and may result in drywall boxes on walls and ceilings that are not shown. The size and location of the utility area are approximate. The number of steps at front and rear may vary depending on grading. E. & O. E. • BB36-0008

the MUSKOKA NINE Elev. A • 2,869 sq. ft. Elev. B • 2,876 sq. ft.

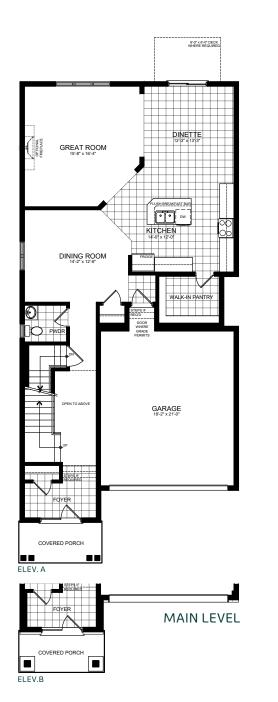




Elev. A • Colour Package 5



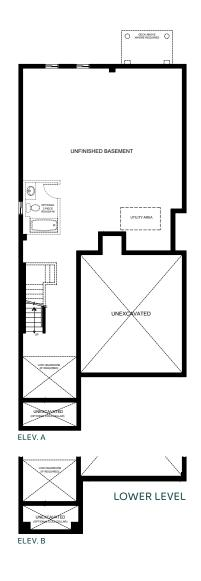
Elev. B • Colour Package 4





Includes 127 sq.ft. of open area.





Illustrations are artist's concept. All dimensions are approximate. Specifications, terms and conditions are subject to change without notice. Floor plans and room dimensions apply to elevation A of this model type and may vary according to elevation. Plan may be built with mirror image. Location of furnace, hot water tank, support posts and beams are determined by the HVAC designer or architect and may result in drywall boxes on walls and ceilings that are not shown. The size and location of the utility area are approximate. The number of steps at front and rear may vary depending on grading. E. & O. E. • BB36-0009

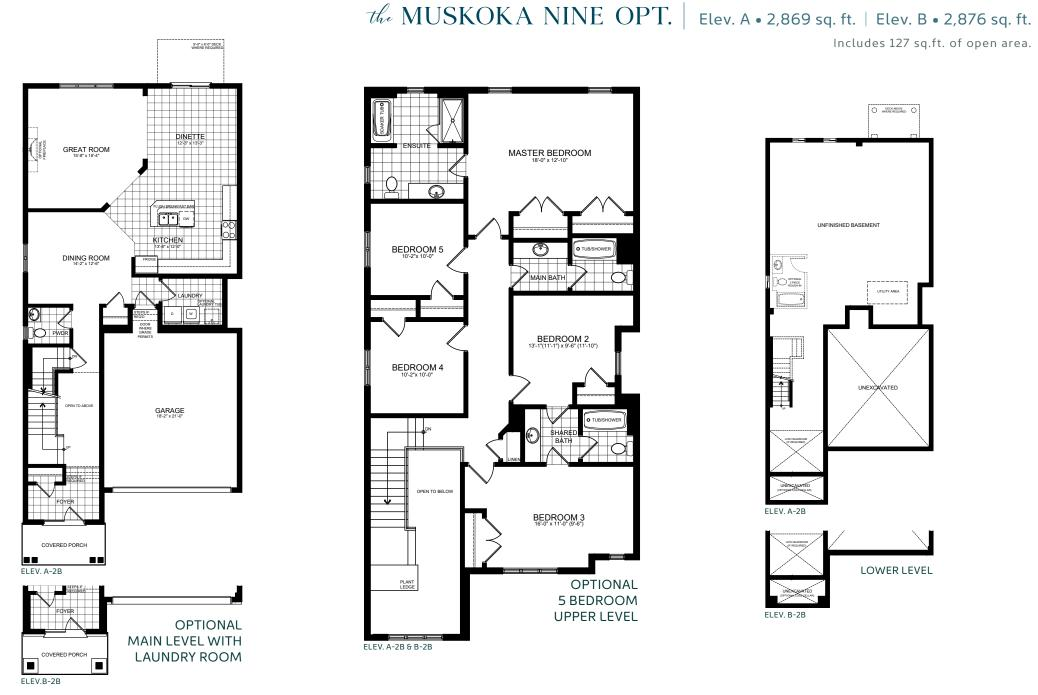
the MUSKOKA NINE OPT. Elev. A • 2,869 sq. ft. Elev. B • 2,876 sq. ft.



Elev. A • Colour Package 5



Elev. B • Colour Package 4



Illustrations are artist's concept. All dimensions are approximate. Specifications, terms and conditions are subject to change without notice. Floor plans and room dimensions apply to elevation A of this model type and may vary according to elevation. Plan may be built with mirror image. Location of furnace, hot water tank, support posts and beams are determined by the HVAC designer or architect and may result in drywall boxes on walls and ceilings that are not shown. The size and location of the utility area are approximate. The number of steps at front and rear may vary depending on grading. E. & O. E. • BB36-0009

the MUSKOKA TEN Elev. A • 2,205 sq. ft. Elev. B • 2,224 sq. ft.

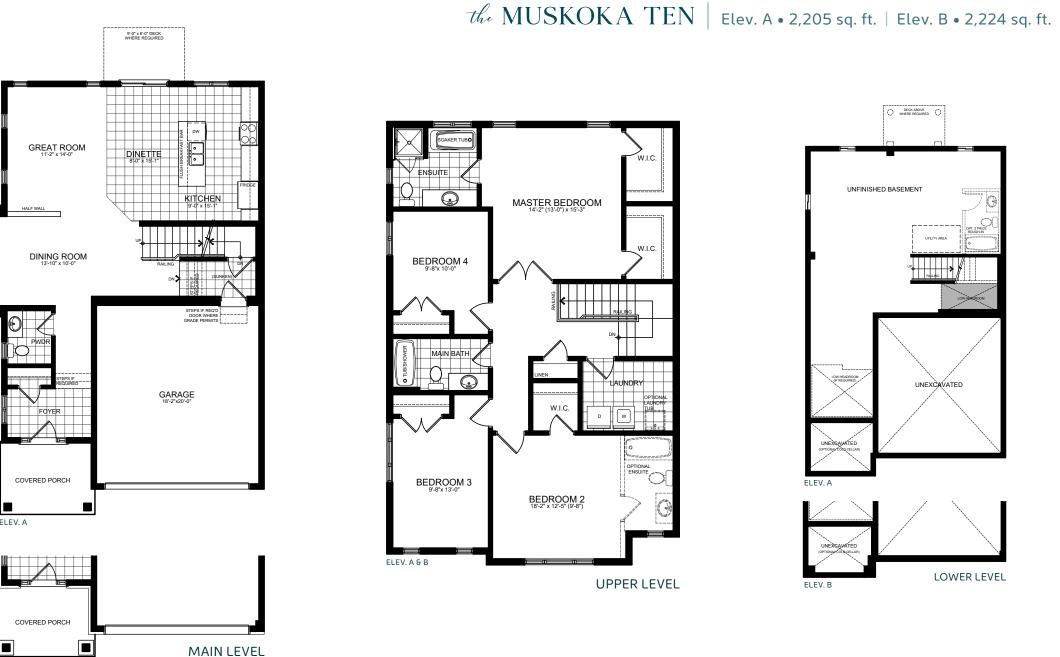


FIEV F



Elev. A • Colour Package 9

Elev. B • Colour Package 7



Illustrations are artist's concept. All dimensions are approximate. Specifications, terms and conditions are subject to change without notice. Floor plans and room dimensions apply to elevation A of this model type and may vary according to elevation. Plan may be built with mirror image. Location of furnace, hot water tank, support posts and beams are determined by the HVAC designer or architect and may result in drywall boxes on walls and ceilings that are not shown. The size and location of the utility area are approximate. The number of steps at front and rear may vary depending on grading. E. & O. E. • BB36-5001

the MUSKOKA ELEVEN

Elev. A • 2,527 sq. ft. Elev. B • 2,516 sq. ft.



Elev. A • Colour Package 3

Elev. B • Colour Package 10



the MUSKOKA ELEVEN | Elev. A • 2,527 sq. ft. | Elev. B • 2,516 sq. ft.

Elev. A Includes 55 sq.ft. of open area | Elev. B includes 53 sq. ft. of open area.



UPPER LEVEL

Illustrations are artist's concept. All dimensions are approximate. Specifications, terms and conditions are subject to change without notice. Floor plans and room dimensions apply to elevation A of this model type and may vary according to elevation. Plan may be built with mirror image. Location of furnace, hot water tank, support posts and beams are determined by the HVAC designer or architect and may result in drywall boxes on walls and ceilings that are not shown. The size and location of the utility area are approximate. The number of steps at front and rear may vary depending on grading. E. & O. E. • BB36-5002









features & finishes

EXTEDIOD FEATUDES

- Superior architecturally designed homes to include a mix of exterior material types and varieties as per Vendor's model plans. All elevations, exterior colours and materials are architecturally controlled to produce a complementary streetscape. Materials may consist of a combination of brick, premium vinyl siding, and decorative trim, as per elevation. Colours to be selected from Vendor's predetermined packages that have been created using professionally approved Architectural guidelines and colours.
- Low maintenance vinyl clad thermo-sealed fixed style casement windows throughout, with grilles as per plan and only on front elevation. A minimum of one operable window with screen per room, or door (as per plan). Basement windows to be vinyl sliders.
- **PREMIUM INSULATED** vinyl siding at side and rear elevations, as per plan and elevation.
- Insulated metal front entry door with a vinyl frame, guality satin nickel finish grip set, and deadbolt lock for your family's added security.
- Convenient DIRECT ACCESS FROM GARAGE TO HOME includes an insulated metal door complete with door closure with deadbolt where shown on plans, and only where grade permits.
- Garden patio door(s) or 5 ft sliding door to rear yard (as per plan).
- Elegant coach lamps at front elevation (as per plan or as required).
- Pre-finished maintenance-free aluminum soffits, fascia, eavestrough and downspouts (as per elevation).
- Quality self-sealing asphalt shingles with a limited 25-year manufacturer's warranty and pre-finished metal roofing in some areas (as per plan).
- Premium quality metal insulated sectional garage door(s) some with decorative lite top or side panel (as per plan).
- Two (2) exterior weatherproof electrical outlets are included; one at front and one at rear of house.
- Two (2) exterior hose bibs; one in garage and one at rear or side of house.
- Hard surface walkway from driveway to front porch.
- Precast concrete steps at front, sides, and rear entrances as required (as per plan and grading).
- Covered porch with exterior columns (as per elevation) and exterior maintenance free railing with pickets, if required by grade.
- Elegant municipal address numbers installed on front elevation.
- 2-stage asphalt paved driveway, base and top-coat, to the width of the garage.
- Professionally graded and sodded front and rear yard. Some gravel may be used between side yards.
- Poured concrete foundations include a sprayed damp-proofing and exterior plastic drainage layer.
- Garage floors are poured concrete complete with steel reinforcement in garage floor (as per plan) to enhance structural integrity.
- Garage finished in drywall and taped on wood framed walls only.
- Superior 2" x 6" exterior walls for strength and stability with exterior insulated sheathing.

INTERIOR FEATURES

- Poured concrete floor in the basement with a floor drain by the furnace area, as per plan.
- Sump pump and drain to exterior to be located in the basement, as required.
- ALL FRAMED FLOORS WILL BE FRAMED WITH AN ENGINEERED WOOD FLOOR SYSTEM FOR OPTIMAL PERFORMANCE.
- Subfloor materials and installation meet or exceed Ontario Building Code requirements. ALL JOINTS TO BE SANDEE AND ALL SUBFLOORS TO BE NAILED, SCREWED, AND GLUED.
- SHUT-OFF VALVE UNDER EVERY SINK AND TOILET.
- All exterior windows and doors are foam insulated.
- 9 FT CEILING HEIGHT ON MAIN FLOOR and 8 ft ceiling height on 2nd floor, excluding bulkheads in kitchen and other areas as required (as per plan layout).
- Finished areas to have paint grade stringers, carpeted treads and risers (as per plan).
- STAIRS DESIGNED WITH EXTRA DEEP 10" TREADS (APPROXIMATE).
- Stairs to unfinished areas to be painted.
- Solid oak 1-5/16" square or traditional spindles and handrail with natural varnished finish on all finished area stairs.
- Decorative smooth round interior columns (as per plan).

- Choice of imported 13" x 13" ceramic floor tiles for fover/entry, bathrooms, laundry room/mudroom, and kitchen/ dinette (as per plan), from Vendor's standard samples.
- 35-ounce plush broadloom with 300 Series underpad in all finished areas not covered by a hard surface material, from Vendor's standard samples.
- Choice of interior passage doors available from a selection of Series 800 styles.
- Satin nickel finish levers on all interior doors.
- White painted 2-3/4" CASINGS AND 4-1/8" COLONIAL STYLE BASEBOARDS THROUGHOUT. SHOE MOULD PROVIDED ON ALL HARD-SURFACE FLOORING.
- All half walls are capped and trimmed with 2-3/4" casings.
- CALIFORNIA KNOCK-DOWN CEILINGS THROUGHOUT (excluding closets), with 3" smooth border.
- Smooth ceilings in all bathrooms, laundry and kitchen areas.

PAINTING

- Interior walls to be finished with one coat of primer and one finish coat of flat paint.
- Purchaser's choice of two (2) colours for walls throughout chosen from Vendor's standard samples.
- Trim and doors to be painted with white semi-gloss paint.

FINISHED LAUNDRY AREA FEATURES

- Laundry room to have a laundry tub (as per plan).
- Where a laundry tub is not provided (as per plan) there will be an in-wall housing unit allowing for hot and cold water supply and waste disposal outlet for future washer.
- Heavy-duty 220V electrical outlet provided for dryer, vented to exterior.
- Exhaust fan, vented to exterior (where applicable).

MEDIA/COMMUNICATIONS

- Purchaser allowance of seven (7) communication rough-ins with a choice between CAT 5 rough-in (for phone or internet use) and RG6 (cable).
- Homes are roughed in for future security systems

KITCHEN FEATURES

- Gourmet designer kitchens from choice of quality OAK OR MAPLE CABINETRY WITH ANGLED UPPER CORNER AND LOWER CORNER PIANO HINGE CABINETS from Vendor's standard samples (as per plan).
- Flush breakfast bar on kitchen island or peninsula (as per plan).
- 36" EXTENDED UPPER KITCHEN CABINET HEIGHT.
- MICROWAVE SHELF AND 110v PLUG PROVIDED.
- Choice of laminate countertops from Vendor's standard selections.
- Double stainless steel sink with single lever kitchen faucet and convenient pullout spray.
- Two-speed stainless steel kitchen exhaust fan with light over stove area vented to exterior with 6" exhaust ducting.
- Dishwasher space with plug and plumbing rough-in provided in kitchen.
- Heavy-duty 220V electrical outlet for electric stove.

BATHROOM FEATURES

- Purchaser's choice of quality OAK OR MAPLE CABINETRY for all bathroom vanities, includes laminate countertop and drop-in sink (as per plan) from Vendor's standard samples.
- Cabinet with drop-in sink or white pedestal sink in powder room as per plan.
- Wall mounted mirrors installed in all bathroom(s) above vanities.
- Energy efficient water-saver shower head and toilet tanks.
- Pressure balance valve in all showers.
- Quality white fixtures in all bathrooms with white ceramic bathroom accessories and quality chrome faucets and shower heads.
- Master Ensuite to have separate framed shower with acrylic shower base, tiled walls and ceiling, with recessed

light (as per plan).

- 5 ft soaker tub with tiled backsplash (as per plan).
- Ensuite shower opening is framed in white guartz with a chrome-framed shower glass door and ceramic tile (as per plan).
- Choice of quality 13" x 13" imported ceramic wall and ceiling tile for bathtubs and shower enclosures from Vendor's standard samples.
- Tub/shower combination to have shower curtain rod, as per plan.
- Exhaust fan vented to exterior in all bathrooms and powder room.
- Privacy locks on all bathroom doors.

HEATING/INSULATION & ENERGY EFFICIENT FEATURES

- Forced air high-efficiency gas furnace with electronic ignition, vented to exterior.
- Hot water tank, power vented or direct vent (lease or rental). Note: Purchaser will be required to continue a lease or rental agreement prior to closing.
- HRV (HEAT RECOVERY VENTILATOR) promotes healthier interior air quality by exhausting stale indoor air and replacing it with fresh outdoor air.
- Thermostat centrally located on main floor.
- Ductwork is sized to accommodate future central air conditioner.
- Homes are sealed with vapour barrier, as per Ontario Building Code.
- All windows and exterior doors are fully caulked, as per Ontario Building Code.
- Weather-stripping installed on all exterior doors.
- ALL AIR DUCTS TO BE PROFESSIONALLY CLEANED.

LIGHTING AND ELECTRICAL FEATURES

- 100 amp electrical panel with breaker switches.
- Elegant white Decora style wall switches and plugs throughout.
- Wall mounted vanity light fixture installed above each sink in all bathrooms.
- Switched light fixtures in all rooms (as per plan).
- Capped ceiling outlet with switches for vaulted entryway and dining room (as per plan).
- Electrical outlets in all bathrooms and powder room and counter-height kitchen, include Ground Fault Interrupters Seven Year Warranty Protection against major structural defects (as defined in the TARION Warranties Plan Act) as per Ontario Building Code.
- Hard-wired, inter-connected smoke detector in main hall, upper hall, basement and bedrooms.
- Hard-wired carbon monoxide (CO) detector installed on levels with bedrooms.
- Heavy-duty stove and dryer receptacles.
- Dedicated receptacles for future refrigerator, dishwasher, and microwave.
- One (1) electrical wall outlet per car space in garage in addition to one (1) in ceiling per garage door (as per plan), for future garage door opener(s).
- Rough-in central vacuum system terminating in basement for future connection.
- Door chime included.

GRADING

- Standard Lot (STD) Conditions

Where standard typical conditions are applicable the following features are included in the applicable premium:

• Up to 2 precast concrete steps from the rear to grade

- D1 Conditions

Where D1 conditions are applicable the following features are included in the applicable premium:

- Up to 4 to 6 risers from rear door to grade
- Low maintenance pressure treated 8x6 ft deck (size may vary, as per plan), with stairs to grade

- D2 Conditions

Where D2 conditions are applicable the following features are included in the applicable premium:

- Up to 7 to 9 risers from rear door to grade
- Low maintenance pressure treated 8x6 ft deck (size may vary, as per plan), with stairs to grade
- 36" x 24" upgraded basement windows, as per plan

- D3 Conditions

Where D3 conditions are applicable the following features are standard and included:

- Up to 10 to 14 risers from rear door to grade
- Low maintenance pressure treated 8x6 ft deck (size may vary, as per plan), with stairs to grade
- 36"x24" upgraded basement windows, as per plan

- Walk-out Basement (WOB) Conditions

Where WOB conditions are applicable the following features are included in the applicable premium:

- Larger rear vinyl casement basement windows
- Low maintenance pressure treated deck off main floor, no stairs to grade
- Patio door from basement, directly below matching door from rear of main level, includes patio slabs
- Additional rear light at patio door and additional exterior electrical outlet on basement level
- Relocated exterior or side water faucet to basement level
- Grade below the rear deck shall include additional exterior material (where applicable, as per elevation)

WARRANTY

LIV (Gravenhurst) LP is backed by the TARION Home Warranty Program Including:

- Complete Customer Service Program for One Full Year
- Two Year Warranty Protection against defects in workmanship and materials including:
 - o Caulking for windows and doors preventing water penetration;
 - o Electrical, plumbing, heating delivery and distribution systems;
 - o Detachment, displacement or deterioration of exterior cladding; and all violations of the Ontario Building Code's Health and Safety Provisions
- including:
 - o A defect in workmanship and materials that results in the failure of a load bearing part of the home's structure, or
 - o Any defect in workmanship of materials that adversely affects your use of the building as a home

* Warranties are limited to the requirements established by the TARION Warranty Plan Act.

Notwithstanding anything to the contrary set out in this Agreement, the Vendor shall have the right to construct the Dwelling at a grade level different than as depicted in the sales brochures, renderings and other plans and specifications previously reviewed by the Purchaser, necessitating a sunken floor area(s) within the Dwelling, a step or series of steps to or at the front door, side door, rear door, or any door from the garage to the interior of the Dwelling, or the inclusion of landings, decks and railings, and the Dwelling as so constructed is hereby irrevocably accepted by the Purchaser without any right of abatement of Purchase Price and in full satisfaction of the Vendor's obligation to construct the Dwelling. Furthermore, the Vendor shall have the right to substitute other products and materials for those listed in the Schedules, provided that the substituted products and materials are of quality equal to or better than the products and materials so listed or so provided. Marble, wood and all natural materials are subject to natural variations in colour and grain. Ceramic tile and broadloom are subject to pattern and shade variations.



LIV where it matters

LIV Communities is a family-owned business based in Burlington, and one of the largest and best-selling new homebuilders in Ontario. For the past 45 years, LIV Communities has carried the tradition of building luxury homes and master-planned communities, consistently crafted with loyalty, integrity, and vision.







Bosseini living

Bosseini builds communities that shape remarkable lifestyles. Strategically planned and methodically designed, our homes are sanctuaries entwined with nature.

With a diverse portfolio that spans more than a decade, and a leadership team with over 18 years of construction experience, Bosseini has an incisive understanding of our craft. We pride ourselves on creating unique, innovative communities, where every aspect of design — from interior layouts to streetscapes — is carefully considered.

Your search for a better lifestyle begins and ends with Bosseini Living.







LIVENEARTHELAKE.CA

